COMMUNITY CENTER OF ST BERNARD CURRENT DATA ON ST. BERNARD AND COMMUNITY CENTER RESIDENTS SEPT 2009

IN THE FIRST 6 MONTHS OF 2009

Unique Residents Served

4,711 i

4,349 times

Recovery Resource Handouts Taken

15,951

Our Clothing Distro was Accessed

6,960 times

Unique Households Served



Our Food Stamps Partner Processed

510 applications Free Legal Aid was given to

138 individuals

Road Home Assistance was given to

81 individuals

1,985 🗠 🚺

Food Distributed per day

Hygiene Items Distributed

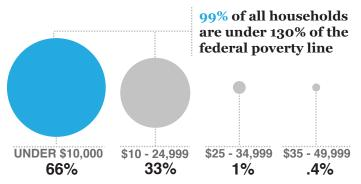
4,085 Household Items Distributed

2,624

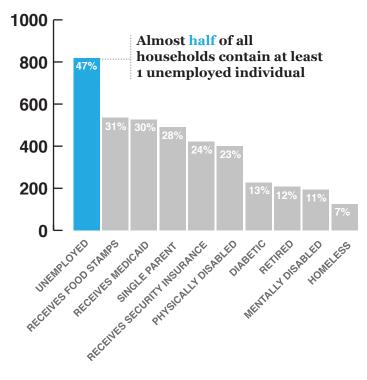
Medical Items Distributed

647

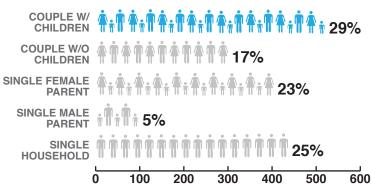
HOUSEHOLDS BY ANNUAL INCOME



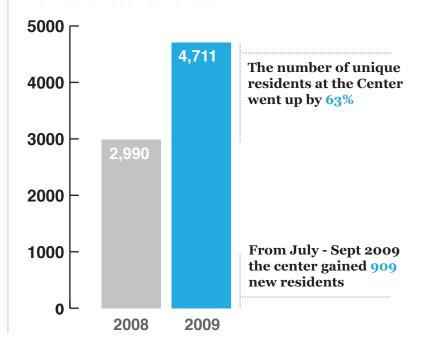
THE NUMBER OF HOUSEHOLDS THAT...



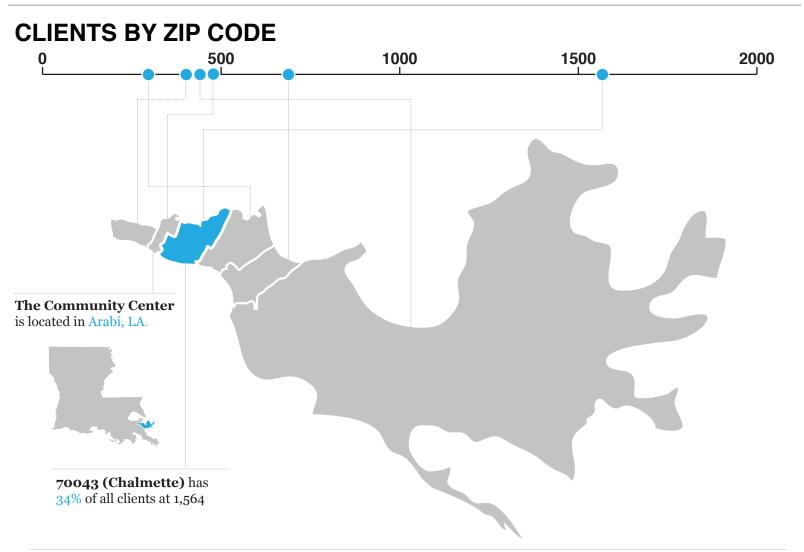
CLIENTS BY TYPE OF HOUSEHOLD



DIFFERENCE IN RESIDENTS SERVED from June 2008 - June 2009



COMMUNITY CENTER OF ST BERNARD CONTINUED...



CLIENTS BY PARISH 500 1000 1500 2000 2500 3000 0 3500 33,439 St Population **Bernard** 26,070 **Parish** Median Earnings **69 yrs** QUICK FACTS Life Expectancy 113 HOMELESS 27 UNKNOWN 100% UNLISTED PARISH 20 **Homes Flooded** 93% St. Bernard Parish **Homes severely** has 76% of all clients damaged or at 3,437 destroyed -50% change in population from 2000 - 2007